STRATFORD MINING COMPLEX

Monthly Compliance Noise Monitoring June 2020

Prepared for:

Stratford Coal Pty Ltd PO Box 168 Gloucester NSW 2442



EXECUTIVE SUMMARY

PREPARED BY

SLR Consulting Australia Pty Ltd
ABN 29 001 584 612
10 Kings Road
New Lambton NSW 2305 Australia
(PO Box 447 New Lambton NSW 2305)
T: +61 2 4037 3200

E: newcastleau@slrconsulting.com www.slrconsulting.com

BASIS OF REPORT

This report has been prepared by SLR Consulting Australia Pty Ltd (SLR) with all reasonable skill, care and diligence, and taking account of the timescale and resources allocated to it by agreement with Stratford Coal Pty Ltd (the Client). Information reported herein is based on the interpretation of data collected, which has been accepted in good faith as being accurate and valid.

SLR Ref No: 630.11771-R31-v1.0.docx

August 2020

This report is for the exclusive use of the Client. No warranties or guarantees are expressed or should be inferred by any third parties. This report may not be relied upon by other parties without written consent from SLR.

SLR disclaims any responsibility to the Client and others in respect of any matters outside the agreed scope of the work.

DOCUMENT CONTROL

Reference	Date	Prepared	Checked	Authorised
630.11771-R31-v1.0	5 August 2020	Shannon Harvey	Martin Davenport	Martin Davenport

CONTENTS

1	INTRODUCTION	5
2	SMC NOISE CRITERIA	6
2.1	Project Approval Schedule 3 Environmental Performance Conditions	6
2.2	EPL Noise Limits – SMC Operations	8
2.3	Noise Limits at the Nominated Attended Noise Monitoring Locations	8
2.4	Assessment of Low-frequency Emissions	8
3	OPERATIONAL NOISE MONITORING METHODOLOGY	9
3.1	General Requirements	9
3.2	Operator-attended Noise Monitoring Locations	10
4	RESULTS	12
4.1	Operator-attended Noise Monitoring – SMC Operational Activity	12
4.1.1	Operator-attended Noise Survey Results – 'Atkins'	
4.1.2	Operator-attended Noise Survey Results - 'Clarke'	15
4.1.3	Operator-attended Noise Survey Results - 'Hall'	16
4.1.4	Operator-attended Noise Survey Results - 'Lowrey'	17
4.1.5	Operator-attended Noise Survey Results - 'Pryce-Jones'	18
4.1.6	Operator-attended Noise Survey Results – 'Van der Drift'	19
4.1.7	Operator-attended Noise Survey Results – 'Greenwood'	20
4.2	Rail Noise Monitoring	21
5	PERFORMANCE ASSESSMENT	21
6	SLEEP DISTURBANCE	22
7	CONCLUSION	24
DOCUI	MENT REFERENCES	
TABLES		
Table 1 Table 2 Table 3 Table 4	Noise Limits for the Nominated Noise Monitoring Locations	10
I abic 4	Receivers to the North of 'Atkins'	14
Table 5	Operator-attended Noise Survey Results - 'Clarke'	
Table 6	Operator-attended Noise Survey Results - 'Hall'	
Table 7	Attended Noise Survey Results - 'Lowrey'	
Table 8 Table 9	Attended Noise Survey Results – 'Pryce Jones'	

CONTENTS

Table 10	Attended Noise Survey Results – 'Greenwood'	20
Table 11	Operator-attended Rail Noise Monitoring Results	
Table 12	Performance Assessment - Operations	22
Table 13	Performance Assessment – Sleep Disturbance	23
FIGURES		
Figure 1	Stratford Mining Complex Attended Noise Monitoring Locations	11

APPENDICES

Appendix A Acoustic Terminology Appendix B Operator Attended Noise Survey Charts

1 Introduction

Stratford Coal Pty Limited (SCPL), a wholly owned subsidiary of Yancoal Australia Limited (Yancoal), has commissioned SLR Consulting Australia Pty Ltd (SLR) to conduct monthly noise monitoring for the Stratford Mining Complex (SMC) operations guided by the requirements of the Stratford Mining Complex (Stratford Extension Project) Noise Management Plan (NMP), Document No. NMP-R03-A, dated 17 June 2019. This report presents the results and findings from the operator-attended noise surveys conducted on Wednesday 17 June 2020 and Thursday 18 June 2020.

SLR Ref No: 630.11771-R31-v1.0.docx

August 2020

It is understood that the SMC collectively comprises the Bowens Road North Open Cut (BRNOC), Avon North Open Cut, Stratford East Open Cut, Roseville West Open Cut and the associated coal processing and handling facilities. Run-of-mine (ROM) coal from the SCM is processed then loaded and railed on the North Coast Railway to the port of Newcastle.

The objectives of the noise monitoring programme for this operating period were as follows:

- Conduct three rounds of external operator-attended noise measurements at the seven nominated locations, representative of receivers in the area surrounding the SMC. The seven nominated external operator-attended noise measurement locations are:
 - · Atkins Off Wenhams Cox Road, Stratford
 - Clarke Off Wenhams Cox Road, Stratford
 - Hall Upper Avon Road
 - Lowrey Off Crowthers Road, Stratford
 - Pryce Jones The Bucketts Way, Craven
 - Van der Drift Wood Street. Stratford
 - Greenwood Off Glen Road, Craven

Noise monitoring will occur for a day, evening and night period. The day, evening and night periods being those defined in the NSW *Industrial Noise Policy* (EPA 2000).

- The operator will quantify and characterise the maximum (Lamax) and the intrusive (Laeq and Lceq) noise level contributions from SMC operations over a 15 minute measurement period. In addition, the operator will quantify and characterise the overall levels of ambient noise (i.e. Lamax, La1, La10, La50, La90, and Laeq) over the 15 minute measurement interval.
- Assess the noise emissions of SMC and determine compliance with respect to the limits contained in the NMP.

In addition to monthly noise monitoring at the nominated residential receivers, the NMP requires quarterly noise monitoring of rail activity and verification monitoring of the Real Time Noise Monitor (RTNM) network.

The following report uses specialist acoustic terminology. An explanation of common terms is provided in **Appendix A**.

2 SMC Noise Criteria

The figures presented in this Section are extracts from the *Stratford Extension Project* (SSD-4966) Development Consent dated 29 May 2015.

SLR Ref No: 630.11771-R31-v1.0.docx

August 2020

2.1 Project Approval Schedule 3 Environmental Performance Conditions

ACQUISITION UPON REQUEST

 Upon receiving a written request for acquisition from an owner of the land listed in Table 1, the Applicant shall acquire the land in accordance with the procedures in conditions 5-6 of Schedule 4.

Table 1: Land subject to acquisition upon request

Property ID							
40/51/Cr1 – L. Blanch	42 – D. Blanch						
Cr7 – Pryce-Jones	Cr 2 – Boorer						

Note: To interpret the location referred to in Table 1 see the applicable figure in Appendix 5.

However, the obligation to acquire a property does not apply if the Applicant has a negotiated agreement with the owner/s of the relevant land that sets aside acquisition under the terms of this consent, and the Applicant has advised the Department in writing of the terms of this agreement.

ADDITIONAL MITIGATION UPON REQUEST

2. Upon receiving a written request from the owner of any residence on the land listed in Tables 1 and 2, the Applicant shall implement additional noise mitigation measures (such as double glazing, insulation, and/or air conditioning) at the residence in consultation with the owner. These measures must be reasonable and feasible and directed towards reducing the noise impacts of the development on the residence.

If within 3 months of receiving this request from the owner, the Applicant and the owner cannot agree on the measures to be implemented, or there is a dispute about the implementation of these measures, then either party may refer the matter to the Secretary for resolution.

Table 2: Land subject to additional noise mitigation upon request

Property ID	Property ID	
31(1) - Isaac	60 – Healy / Greenwood	
44 - Cross / Jane	36 – Wallace	
37 – Worth	29 – Ward	
15(3) – Falla		

Note: To interpret the locations referred to in Table 2 see the applicable figure in Appendix 5.

However, the obligation to implement noise mitigation measures does not apply if the Applicant has a negotiated agreement with the owner/s of the relevant residence or land that sets aside noise mitigation measures under the terms of this consent, and the Applicant has advised the Department in writing of the terms of this agreement.

NOISE

Hours of Operation

The Applicant shall comply with the operating hours in Table 3.

Table 3: Operating hours

Activity	Operating Hours
Open cut mining operations in the Bowens Road North and Roseville West Extension pits Recovery and transport of CHPP rejects for re-processing Construction of the noise mitigation bunds on the western side of the Avon North, Roseville West Extension and Stratford East pits	7 am to 6 pm, 7 days per week
 Open cut mining operations in the Avon North and Stratford East pits Coal processing, loading and dispatch of product coal trains 	24 hours a day, 7 days per
Maintenance activities	week

SLR Ref No: 630.11771-R31-v1.0.docx

August 2020

Noise Criteria

 The Applicant shall ensure that the noise generated by the development does not exceed the criteria in Table 4 at any residence on privately-owned land.

Table 4: Noise criteria dB(A)

Land	Day L _{Aeq(15 min)}	Evening L _{Aeq(15 min)}	Night L _{Aeq(15 min)}	Night L _{A1 (1 min)}
40/51/Cr1 – L. Blanch	43	43	43	50
Cr7 – Pryce-Jones	43	43	43	49
42 – D. Blanch	42	42	42	50
Cr 2 – Boorer	41	41	41	49
31(1) - Isaac	40	40	40	48
36 – Wallace	39	39	39	47
44 – Cross / Jane				
60 – Healy / Greenwood	39	39	39	45
37 – Worth	38	38	38	46
29 – Ward	38	38 37		45
23 – Bagnall	37	37	37	45
31(2) - Isaac				
296 – Watson				
297 – Bosma				
298 – Yates	36	36	36	45
15(3) - Falla	39	35 35		45
15(2) – Falla	36	35	35	45
Stratford Village	37	36	35	45
All other privately- owned residences	35	35	35	45

- To interpret the locations referred to in Table 4 see the applicable figure(s) in Appendix 5.
- Stratford village is shown on the figure(s) in Appendix 5.

Noise generated by the development is to be measured in accordance with the relevant requirements of the NSW Industrial Noise Policy. Appendix 6 sets out the meteorological conditions under which these criteria apply and the requirements for evaluating compliance with these criteria.

SLR Ref No: 630.11771-R31-v1.0.docx

August 2020

However, these criteria do not apply if the Applicant has a negotiated agreement with the owner/s of the relevant residence or land to generate higher noise levels, and the Applicant has advised the Department in writing of the terms of this agreement.

- 1. The noise criteria in Table 4 in Schedule 3 are to apply to a receiver under all meteorological conditions except under:
 - (a) wind speeds greater than 3 m/s at 10 m above ground level; or
 - (b) temperature inversion conditions between 1.5°C and 3°C/100 m and wind speed greater than 2 m/s at 10 m above ground level; or
 - (c) temperature inversion conditions greater than 3°C/100 m.

2.2 EPL Noise Limits – SMC Operations

The noise limits specified in EPL 5161 are consistent with the noise criteria specified in SSD-4966.

2.3 Noise Limits at the Nominated Attended Noise Monitoring Locations

The site-specific noise limits for the seven nominated attended noise monitoring locations are summarised in **Table 1**.

Table 1 Noise Limits for the Nominated Noise Monitoring Locations

Locality	Intrusiveness Criteria LAeq(15minute)			Night LA1(1minute) Criterion
	Day	Evening	Night	Night
Atkins ¹	35	35	35	45
Clarke ^{1,2}	37	37	37	45
Hall	35	35	35	45
Lowrey	35	35	35	45
Pryce Jones ³	43	43	43	49
Van der Drift	37	36	35	45
Greenwood	35	35	35	45

Note 1: Owned by Stratford Coal Pty Ltd

Note 2: Criteria adopted from Bagnall as a guide only and are not definitive at this location.

Note 3: Land subject to acquisition upon request.

2.4 Assessment of Low-frequency Emissions

To address the low-frequency noise assessment issues raised in the 2014 Independent Environmental Audit, as outlined in the VIPAC letter (29N-15-0009-TNT-472681-0, dated 26 February 2015), the following analysis of the operator-attended monitoring data was proposed:

...a full L_{Ceq} minus L_{Aeq} spectrum low frequency analysis will be conducted on all noise compliance measurements where the mine noise contribution is deemed to be the dominant noise source. This will be conducted in accordance with the guidance set out in the INP in accordance with the requirements of Development Consent 23-98/99 Schedule 3 Condition 7(a) and Development Consent 39-02-01 Schedule 2 Condition 6.4C(a)(i).

SLR Ref No: 630.11771-R31-v1.0.docx

August 2020

The low-frequency analysis proposed above shall also serve to meet the *Compliance Monitoring* requirement of Section 5(d) of Appendix 6 *Noise Compliance Assessment* of the Stratford Extension Project Development Consent (SSD-4966, dated 29 May 2015), that states:

...the use of an appropriate modifying factor for low frequency noise to be applied during compliance testing at any individual residence if low frequency noise is present (in accordance with the INP) and before comparison with the specified noise levels in the consent.

At all locations weather conditions were either outside of the consented conditions, SMC was not audible and/or significantly below the relevant noise criteria and was therefore low frequency noise has not been addressed further in this report. The results of the operator attended noise measurements are presented in **Section 4.**

3 Operational Noise Monitoring Methodology

3.1 General Requirements

All acoustic instrumentation employed throughout the monitoring programme has been designed to comply with the requirements of AS IEC 61672.1 – 2004 *Electroacoustics—Sound level meters — Specifications*, AS IEC 61672.2-2004, AS IEC 61672.3-2004 and carried current NATA or manufacturer calibration certificates. Instrument calibration was checked before and after each measurement survey, with the variation in calibrated levels not exceeding ±0.5 dBA.

All operator-attended noise measurements were conducted using a one-third octave integrating Brüel & Kjær Type 2250L (s/n 3003389) and Brüel & Kjær Type 2270 (s/n 2697354) together with a Svantek SV30A acoustical calibrator (s/n 39462).

3.2 Operator-attended Noise Monitoring Locations

Noise monitoring was conducted in accordance with the requirements of the NMP.

Operator-attended noise measurements were conducted during the day, evening and night-time period for a minimum of 15 minutes per period at each of the seven nominated residential noise monitoring locations. The details of the operator-attended SMC operational noise monitoring locations are contained within **Table 2** and shown generally in **Figure 1**. During the operator-attended noise measurements, the character and relative contribution of ambient noise sources and SMC contributions were determined by observations on site.

SLR Ref No: 630.11771-R31-v1.0.docx

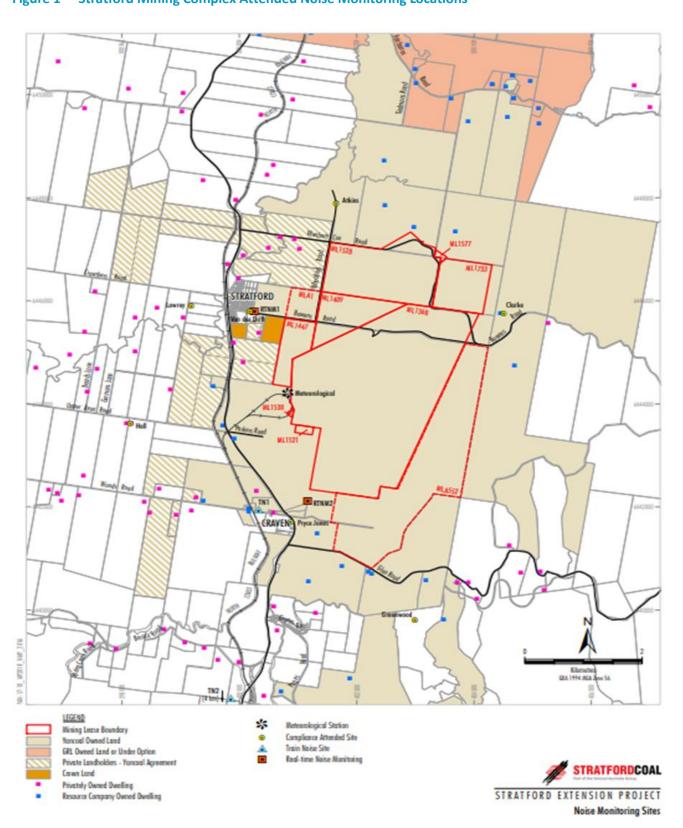
August 2020

Table 2 SMC Operational Noise Monitoring Locations

Monitoring Location	Receiver Type	Resident / Owner	Monitoring Location - MGA Zone 56	
			Easting (m)	Northing (m)
Atkins	Residence	Atkins	401544	6447134
Clarke	Residence	Clarke	404406	6445783
Hall	Residence	Hall	398269	6443709
Lowrey	Residence	Lowrey	399193	6445879
Pryce Jones	Residence	Pryce Jones	400807	6441846
Van der Drift	Residence	Van der Drift	400171	6445775
Greenwood	Residence	Greenwood	402617	6440457

The objective of the SMC operational operator-attended noise monitoring was to measure the maximum (Lamax) and the Laeq(15minute) noise level contributions at the nearest potentially affected receptors to determine the noise contribution of mining activities associated with SMC operations over a 15 minute measurement period. During the measurement, the operator also quantifies and characterises the overall levels of ambient noise in the area (i.e. Lamax, La1, La10, La90, and Laeq) over the 15 minute measurement interval.

Figure 1 Stratford Mining Complex Attended Noise Monitoring Locations



SLR Ref No: 630.11771-R31-v1.0.docx

August 2020

4 Results

4.1 Operator-attended Noise Monitoring – SMC Operational Activity

Operator-attended noise measurements were conducted during a day, evening and night period on Wednesday 17 June 2020 and Thursday 18 June 2020.

SLR Ref No: 630.11771-R31-v1.0.docx

August 2020

Results of the operator-attended noise surveys at residential locations are provided in Sections 4.1.1 to 4.1.7.

A summary of the results for the attended noise monitoring are displayed graphically in **Appendix B** showing Lamax, Laeq, and Laeq(<1.25kHz) in 1-second intervals throughout the monitoring survey.

Ambient noise levels presented include all noise sources such as transport (roads, rail and aircraft), fauna (insects, frogs, birds, and bats), farm animals (cows, bulls), the natural environment (wind, wind in trees), domestic noises, other industrial operations as well as SMC noise emissions.

Weather data during the monitoring period has been obtained from the weather station located on the SMC site.

The tables provide the following information:

- Date and start time, operator and equipment details.
- Monitoring location.
- Wind velocity (m/s) and temperature (^oC) at the measurement location.
- Typical maximum (LAmax) and contributed LAeq(15minute) noise levels.

4.1.1 Operator-attended Noise Survey Results – 'Atkins'

Results of the operator-attended noise surveys at 'Atkins' are provided in **Table 3**. Monitoring location 'Atkins' represents residential receptors located to the north of the site.

SLR Ref No: 630.11771-R31-v1.0.docx

August 2020

Table 3 Operator-attended Noise Survey Results - 'Atkins'

Period	Period Date/Start Time/			Descripto	or dBA (1	.5 minute	e)	Description of Noise Emissions and Typical
	Weather	LAmax	LA1	LA10	LA90	LAeq	LAeq (≤1.25kHz)	Maximum Noise Levels (dBA)
Day	18/06/2020 14:13 16°C 3.2 m/s S	58	45	42	36	40	39	Site related noise events: SMC: Audible General pit operations (mostly digger noise) 34-45 LAeq(15minute) contribution 37 dBA Other noise events: Dog barking 46-58 Wind 36-45 Train 33-38 Train horn 43 Aeroplane 38-45
Evening	17/06/2020 19:43 14°C 1.7 m/s SSW	47	44	40	31	37	36	Site related noise events: SMC: Audible Haul trucks/dozers 30-47 LAeq(15minute) contribution 35 dBA Other noise events: Road traffic 27-35
Night	17/06/2020 22:53 14°C 1.2 m/s SW	48	44	39	33	37	37	Site related noise events: SMC: Audible General pit operations 34-48 LAeq(15minute) contribution 37 dBA LAmax contribution 48 dBA

SMC operations were audible during all operator attended surveys at this location. SMC operations generated an LAeq(15minute) noise contribution of 37 dBA during the day, 35 dBA during the evening and 38 dBA during the night-time respectively. During the night-time period the operation of the pit generated LAmax noise levels of up to 48 dBA at the monitoring location.

Taking into account the distance between the observed SMC operations and the nearest privately-owned residence, day and night-time Laeq(15minute) noise contributions and night-time Lamax noise levels were predicted to the residences to the north of the Atkins noise monitoring location. Day and night-time Laeq(15minute) noise contributions and night-time Lamax noise levels at representative privately owned residences are provided in **Table 4**.

Table 4 Predicted Lag(15minute) noise contributions and Lamax noise levels at the Receivers to the North of 'Atkins'

SLR Ref No: 630.11771-R31-v1.0.docx

August 2020

Receiver Location	Day LAeq(15minute) Noise Contribution	Night LAeq(15minute) Noise Contribution	Night Lamax Noise Level
Measured Noise Level			
Atkins Measurement Location	37 dBA	37 dBA	48 dBA
Predicted Nose Levels			
5 (1) – Bagnall ¹	29 dBA	29 dBA	40 dBA
5 (2) – Bagnall ¹	29 dBA	29 dBA	40 dBA
9 (2) – Williams ¹	31 dBA	31 dBA	42 dBA
10 - Whatmore & Whatmore ¹	29 dBA	29 dBA	40 dBA

Note 1: Refer Stratford Extension Project EIS

Laeq(15minute) day and night-time noise contribution levels are predicted to be 31 dBA or less and night-time Lamax noise levels are predicted to be 42 dBA or less. It should be noted that these predicted levels are considered conservative as it takes into account corrections for propagation distance only (i.e. no shielding due to topography or atmospheric absorption). As such SMC operations are considered to be compliant at all receiver located to the north of the Atkins noise monitoring location.

4.1.2 Operator-attended Noise Survey Results - 'Clarke'

Results of the operator-attended noise surveys at 'Clarke' are provided in **Table 5.** Monitoring location 'Clarke' represents residential receptors located to the east of the site, and is a SMC owned property. The monitoring results at Clarke, under appropriate meteorological conditions, are used to determine SMC contributions at the 'Bagnall' residence located further to the east.

SLR Ref No: 630.11771-R31-v1.0.docx

August 2020

Table 5 Operator-attended Noise Survey Results - 'Clarke'

Clarke	Date/Start Time/	Primary Noise Descriptor dBA (15 minute)					Description of Noise Emissions and Typical	
	Weather	LAmax	LA1	LA10	LA90	LAeq	LAeq (≤1.25kHz)	Maximum Noise Levels (dBA)
Day	18/6/2020 14:36 16°C 2.8 m/s SSW	61	46	39	26	37	36	Site related noise events: SMC: Audible Avon north pit operations 25-39 LAeq(15minute) contribution 34 dBA Other noise events: Birdsong 43 Livestock 33-47 Traffic 61
Evening	17/06/2020 21:03 14°C 1.8 m/s SSW	43	40	37	29	34	32	Site related noise events: SMC: Audible General pit operations 28-42 LAeq(15minute) contribution 33 dBA Other noise events: Exhaust click 28-32 Road traffic in distance 31-32
Night	17/06/2020 22:00 14°C 2 m/s SSW	50	47	44	38	42	41	Site related noise events: SMC: Audible General pit operations 40-50 LAeq(15minute) contribution 42 dBA LAmax contribution 50 dBA

SMC operations were audible during all operator attended surveys at this location. SMC operations generated an LAeq(15minute) noise contribution of 34 dBA during the day, 33 dBA during the evening and 42 dBA during the night-time respectively. During the night-time period the operation of the pit generated LAmax noise levels of up to 50 dBA at the monitoring location.

Taking into account the distance between the observed SMC operations and the nearest privately-owned residence Bagnall, Laeq(15minute) noise levels of 28 dBA during the daytime, 27 dBA during the evening and 36 dBA during the night-time survey are predicted at the Bagnall location. SMC operations are also predicted to generate an Lamax noise level of 44 dBA during the night-time period at this location. This figure is considered conservative as it takes into account corrections for propagation distance only (i.e. no shielding due to topography or atmospheric absorption). As such SMC operations are considered to be compliant at the Bagnall location.

4.1.3 Operator-attended Noise Survey Results - 'Hall'

Results of the operator-attended noise surveys at 'Hall' are provided in **Table 6.** Monitoring location 'Hall' represents residential receptors located to the southwest of the site.

SLR Ref No: 630.11771-R31-v1.0.docx

August 2020

Table 6 Operator-attended Noise Survey Results - 'Hall'

Hall	Date/Start Time/	Primar	y Noise	Descripto	Description of Noise Emissions and Typical			
	Weather	LAmax	LA1	LA10	LA90	LAeq	LAeq (≤1.25kHz)	Maximum Noise Levels (dBA)
Day	18/06/2020 13:55 16°C 3.1 m/s S	62	51	44	33	41	36	Site related noise events: SMC: Barely Audible Engine noise <30 LAeq(15minute) contribution <30 dBA Other noise events: Distant traffic30-34 Birdsong 40-62 Dog barking43 Livestock 42-53
Evening	17/06/2020 20:30 14°C 1.3 m/s SSW	57	38	31	21	30	26	Site related noise events: SMC: Audible Site operations 25-30 LAeq(15minute) contribution <25 dBA Other noise events: Insects 20 Road traffic 35 Livestock 30-57
Night	17/06/2020 22:57 14°C 1.2 m/s SW	54	40	33	27	32	30	Site related noise events: SMC: Audible Engine noise 27-32 LAeq(15minute) contribution 28 dBA LAmax contribution 32 dBA Other noise events: Livestock 37-54 Road traffic 35

SMC operations were barely audible during the day and evening and audible during the night-time operator-attended noise surveys at this location. SMC operations generated LAeq(15minute) contributions of <30 dBA during the day, <25 dBA during the evening and 28 dBA during the night-time. SMC operations generated an LAmax level of 32 dBA during the night-time attended noise survey.

4.1.4 Operator-attended Noise Survey Results - 'Lowrey'

Results of the operator-attended noise surveys at 'Lowrey' are provided in **Table 7**. Monitoring location 'Lowrey' represents residential receptors located to the west of the site and west of Bucketts Way.

SLR Ref No: 630.11771-R31-v1.0.docx

August 2020

Table 7 Attended Noise Survey Results - 'Lowrey'

Period	Date/Start Time/ Weather	Primar	y Noise	Descripto	Description of Noise Emissions and Typical			
		LAmax	LA1	LA10	LA90	LAeq	LAeq (≤1.25kHz)	Maximum Noise Levels (dBA)
Day	18/06/2020 13:46 15°C 3.6 m/s SSW	51	49	45	38	42	42	Site related noise events: SMC: Inaudible Other noise events: Road traffic 40-51 Birds 30-36
Evening	17/06/2020 19:08 14°C 1.4 m/s WSW	45	42	37	31	35	34	Site related noise events: SMC: Barely Audible Haul trucks <30 LAeq(15minute) contribution <30 dBA Other noise events: Road traffic 33-45
Night	17/06/2020 23:24 13°C 1.7 m/s SSW	50	46	38	33	36	36	Site related noise events: SMC: Audible General mining operations LAeq(15minute) contribution 36 dBA LAmax contribution 50 dBA LA1min contribution 48 dBA Other noise events: Birds 24-26
Night - Remeasure	18/06/2020 00:26 13°C 0.1 m/s SW	41	39	35	27	32	31	Site related noise events: SMC: Audible Haul trucks 27-40 LAeq(15minute) contribution 29 dBA LAmax contribution 40 dBA Other noise events: Birds 23-28 Road traffic 30-41

SMC operations were Inaudible during the day, barely audible during the evening and audible during the night-time operator attended noise surveys at this location. SMC operations generated an LAeq(15minute) noise contribution of <30 dBA during the evening and 36 dBA during the night-time. During the night-time period, the operation of the pit generated LAmax noise levels of up to 50 dBA.

SSD-4966.

At the time of the night-time operator attended noise survey inversion data was unavailable from the Stratford metrological stations. A review of Duralie meteorological data for the period from 11:30 pm 17/06/2020 to 00:45 18/06/2020 indicates that inversion conditions of 1.8°C/100m and 3.6°C/100m was present. As such measured noise levels may have been impacted by meteorological conditions outside of those specified in

SLR Ref No: 630.11771-R31-v1.0.docx

August 2020

As such, in accordance with the NMP a remeasure was taken within 75 minutes of the initial night measurement. SMC operations were audible and generated an LAeq(15minute) noise contribution of 29 dBA and an LAmax noise level of up to 40 dBA.

Given the results of the re-measure a sustained exceedance did not occur and in accordance with the NMP SMC operations are not considered to have breached the noise criteria at this location.

4.1.5 Operator-attended Noise Survey Results - 'Pryce-Jones'

Results of the operator-attended noise surveys at 'Pryce Jones' are provided in **Table 8.** Monitoring location 'Pryce Jones' represents residential receptors located in Craven to the south of the site.

Table 8 Attended Noise Survey Results – 'Pryce Jones'

Pryce- Jones	Date/Start Time/	Primar	y Noise	Descripto	Description of Noise Emissions and Typical			
Julies	Weather	LAmax	LA1	LA10	LA90	LAeq	LAeq (≤1.25kHz)	Maximum Noise Levels (dBA)
Day	18/06/2020 10:46 16°C 3.4 m/s S	73	68	62	39	57	56	Site related noise events: SMC: Inaudible Other noise events: Road traffic 44-73 Wind in trees/flowing stream 30-43
Evening	17/6/2020 19:10 14°C 1.9 m/s N	67	60	43	36	46	43	Site related noise events: SMC: Inaudible Other noise events: Road traffic 61-67 Flowing stream/drain 36 Insects 35-40
Night	17/6/2020 23:57 13°C 1.9 m/s SSW	58	46	39	37	39	36	Site related noise events: SMC: Barely Audible Site operations <25 LAeq(15minute) contribution <25 dBA LAmax contribution <25 dBA Other noise events: Road traffic 58 Flowing stream/drain 37 Insects 35-40

SMC operations were inaudible during the day and evening and barley audible during the night-time operatorattended noise surveys at this location. SMC operations generated an LAeq(15minute) contribution of <25 dBA and an LAmax level of <25 dBA during the night-time attended noise survey.

4.1.6 Operator-attended Noise Survey Results – 'Van der Drift'

Results of the operator-attended noise surveys at 'Van der Drift' are provided in Table 9.

Table 9 Attended Noise Survey Results – 'Van der Drift'

Van der Drift	Date/Start Time/	Primar	y Noise	Descripto	Description of Noise Emissions and Typical			
Dilit	Weather	LAmax	LA1	LA10	LA90	LAeq	LAeq (≤1.25kHz)	Maximum Noise Levels (dBA)
Day	17/06/2020 17:21 14°C 3.6 m/s SSW	54	48	46	41	44	42	Site related noise events: SMC: Audible Digger 35-43 LAeq(15minute) contribution 36 dBA Other noise events: Road traffic 36-53 Rain 39-49 Livestock 41-54
Evening	17/06/2020 18:34 14°C 1.5 m/s W	58	50	49	41	46	40	Site related noise events: SMC: Audible General pit operations 29-34 LAeq(15minute) contribution 31 dBA Other noise events: Rain drops 50-54 Road traffic 30-38
Night	17/06/2020 23:59 13°C 1.9 m/s SSW	53	37	36	34	35	34	Site related noise events: SMC: Audible General pit operations 34-37 LAeq(15minute) contribution 34 dBA LAmax contribution 37 dBA Other noise events: Exhaust clicks 38-53 Road traffic 30-33

SLR Ref No: 630.11771-R31-v1.0.docx

August 2020

SMC operations were audible during all operator-attended noise surveys at this location. SMC operations generated LAeq(15minute) contributions of 36 dBA during the day, 31 dBA during the evening and 34 dBA during the night-time. SMC operations generated an LAmax level of 37 dBA during the night-time attended noise survey.

4.1.7 Operator-attended Noise Survey Results – 'Greenwood'

Results of the operator-attended noise surveys at 'Greenwood' are provided in Table 10.

Table 10 Attended Noise Survey Results – 'Greenwood'

Greenwood	Date/Start Time/	Primar	y Noise	e Descrip	Description of Noise Emissions and Typical			
	Weather	LAmax	LA1	LA10	LA90	LAeq	LAeq (≤1.25kHz)	Maximum Noise Levels (dBA)
Day	18/06/2020 13:29 15°C 6.3 m/s SSW	58	50	38	28	38	36	Site related noise events: SMC: Inaudible Other noise events: Aeroplane 58 Insects/birdsong 30-51 Wind in trees 32
Evening	17/06/2020 20:06 14°C 1.7 m/s SSW	49	35	31	27	29	24	Site related noise events: SMC: Barely Audible Engine noise <25 LAeq(15minute) contribution <25 dBA Other noise events: Insect 27-49 Distant traffic 20-25
Night	17/06/2020 23:22 13°C 1.7 m/s SSW	48	37	31	22	28	23	Site related noise events: SMC: Inaudible Other noise events: Livestock/insects 30-48

SLR Ref No: 630.11771-R31-v1.0.docx

August 2020

SMC operations were inaudible during the day, barely audible during the evening and inaudible during the night-time operator-attended noise surveys at this location. SMC operations generated LAeq(15minute) noise levels of <25 dBA during the evening.

4.2 Rail Noise Monitoring

SMC rail pass-by noise levels are presented in **Table 11**.

Table 11 Operator-attended Rail Noise Monitoring Results

Monitoring Location	Date and Time	LAmax (dBA)			
		Horn Included	Horn Excluded		
TN1	18/06/2020 13:21 PM	79	79		
TN2	18/06/2020 13:17 PM	86	80		

SLR Ref No: 630.11771-R31-v1.0.docx

August 2020

Maximum SMC rail pass-were compliant with the 85 dBA LAmax limit at both locations, excluding the sounding of the horn on the approach to the level crossing at location TN2.

5 Performance Assessment

Results of the operator-attended noise measurements compared with the relevant noise criteria contained in the SMC Development Consent are given in **Table 12**.

Table 12 Performance Assessment - Operations

Location	Estimated SMC LAeq(15minute) Noise Level dBA ¹			Noise Criteria LAeq(15minute) dBA			Compliance		
	Day	Eve	Night	Day	Eve	Night	Day	Eve	Night
Atkins	37	35	37	35	35	35	N/A ⁵	N/A ⁵	N/A ⁵
5 (1) - Bagnall	29	_6	29	35	35	35	Yes	Yes	Yes
5 (2) - Bagnall	29	_6	29	35	35	35	Yes	Yes	Yes
9 (2) - Williams	31	_6	31	35	35	35	Yes	Yes	Yes
10 – Whatmore & Whatmore	29	_6	29	35	35	35	Yes	Yes	Yes
Clarke ²	34	33	42	37	37	37	N/A ⁵	N/A ⁵	N/A ⁵
Bagnall	28	27	36	37	37	37	Yes	Yes	Yes
Hall	<30	<25	28	35	35	35	Yes	Yes	Yes
Lowrey	I/A	<30	36/29	35	35	35	Yes	Yes	Yes ⁷
Lowrey Remeasure	-	-	29	-	-	35	-	-	Yes
Pryce Jones	I/A¹	I/A¹	<25	43	43	43	Yes	Yes	Yes
Van der Drift	36	31	34	37	36	35	Yes	Yes	Yes
Greenwood	I/A¹	<25	I/A¹	35	35	35	Yes	Yes	Yes

SLR Ref No: 630.11771-R31-v1.0.docx

August 2020

Note 1: I/A = Inaudible.

Note 2: Owned by Stratford Coal Pty Ltd. Criteria adopted from Bagnall.

Note 3: Modelled result.

Note 4: Not Measurable

Note 5: Criteria adopted as a guide only.

Note 6: Not modelled. Compliance achieved at representative monitoring location therefore noise levels would comply at this receiver, or criteria

not applicable due to non-compliant weather conditions.

Note 7: Not considered a breach of criteria in accordance with the NMP.

6 Sleep Disturbance

Results of the night period sleep disturbance measurements compared with the relevant noise criteria contained in the Development Consent are given in **Table 13**.

Table 13 Performance Assessment – Sleep Disturbance

Location	SMC LA1(1minute) Contribution	Noise Criteria LA1(1minute)	Compliance						
Atkins	48	45	N/A ⁴						
Predicted Levels at Nearest Privately-Owned Residence									
5 (1) – Bagnall	40	45	Yes						
5 (2) – Bagnall	40	45	Yes						
9 (2) – Williams	42	45	Yes						
10 - Whatmore & Whatmore	40	45	Yes						
Clarke ²	50	45	N/A ⁴						
Bagnall ³	44	45	Yes						
Hall	32	45	Yes						
Lowrey	50/40	45	Ye ⁶						
Lowrey Remeasure	40	45	Yes						
Pryce Jones	<25	49	Yes						
Van der Drift	37	45	Yes						
Greenwood	I/A¹	45	Yes						

SLR Ref No: 630.11771-R31-v1.0.docx

August 2020

Note 1: I/A = Inaudible.

Note 2: Owned by Stratford Coal Pty Ltd. Criteria adopted from Bagnall.

Note 3: Modelled result.

Note 4: Criteria adopted as a guide only.

Note 5: Criteria not applicable due to non-compliant weather conditions.

Note 6: Not considered a breach of criteria in accordance with the NMP.

7 Conclusion

SLR was engaged by Stratford Coal Pty Limited to conduct monthly noise monitoring for the Stratford Mining Complex (SMC) operations guided by the requirements of the *Stratford Mining Complex Noise Management Plan* (NMP), Document No. NMP-R03-A, dated 17 June 2019.

SLR Ref No: 630.11771-R31-v1.0.docx

August 2020

Operator-attended noise monitoring was conducted at seven residential receiver locations and the rail noise monitoring conducted at two locations. Monitoring commenced Wednesday 17 June 2020 and concluded Thursday 18 June 2020 in order to determine the noise performance of the SMC operations against the Development Consent conditions.

Based on the measured SMC noise contribution, compliance with the relevant operational noise criteria was achieved at all noise monitoring locations during the day, evening and night monitoring periods with the exception of Lowrey during the night-time. A re-measure was conducted and a sustained exceedance did not occur and in accordance with the NMP SMC operations are not considered to have breached the noise criteria at this location.

Based on the measured SMC noise contribution, compliance with the relevant sleep disturbance noise criteria was achieved at all privately owned noise monitoring locations during the night-time noise monitoring period under applicable weather conditions.

APPENDIX A

Acoustic Terminology



1. Sound Level or Noise Level

The terms 'sound' and 'noise' are almost interchangeable, except that 'noise' often refers to unwanted sound.

Sound (or noise) consists of minute fluctuations in atmospheric pressure. The human ear responds to changes in sound pressure over a very wide range with the loudest sound pressure to which the human ear can respond being ten million times greater than the softest. The decibel (abbreviated as dB) scale reduces this ratio to a more manageable size by the use of logarithms.

The symbols SPL, L or LP are commonly used to represent Sound Pressure Level. The symbol LA represents A-weighted Sound Pressure Level. The standard reference unit for Sound Pressure Levels expressed in decibels is 2 x 10^{-5} Pa.

2. 'A' Weighted Sound Pressure Level

The overall level of a sound is usually expressed in terms of dBA, which is measured using a sound level meter with an 'A-weighting' filter. This is an electronic filter having a frequency response corresponding approximately to that of human hearing.

People's hearing is most sensitive to sounds at mid frequencies (500 Hz to 4,000 Hz), and less sensitive at lower and higher frequencies. Different sources having the same dBA level generally sound about equally loud.

A change of 1 dB or 2 dB in the level of a sound is difficult for most people to detect, whilst a 3 dB to 5 dB change corresponds to a small but noticeable change in loudness. A 10 dB change corresponds to an approximate doubling or halving in loudness. The table below lists examples of typical noise levels.

Sound Pressure Level (dBA)	Typical Source	Subjective Evaluation		
130	Threshold of pain	Intolerable		
120	Heavy rock concert	Extremely		
110	Grinding on steel	noisy		
100	Loud car horn at 3 m	Very noisy		
90	Construction site with pneumatic hammering			
80	Kerbside of busy street	Loud		
70	Loud radio or television			
60	Department store	Moderate to		
50	General Office	quiet		
40	Inside private office	Quiet to		
30	Inside bedroom	very quiet		
20	Recording studio	Almost silent		

Other weightings (eg B, C and D) are less commonly used than A-weighting. Sound Levels measured without any weighting are referred to as 'linear', and the units are expressed as dB(lin) or dB.

3. Sound Power Level

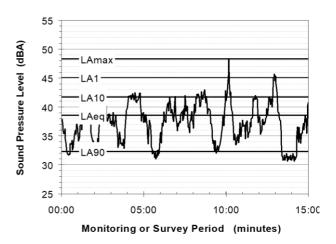
The Sound Power of a source is the rate at which it emits acoustic energy. As with Sound Pressure Levels, Sound Power Levels are expressed in decibel units (dB or dBA), but may be identified by the symbols SWL or LW, or by the reference unit 10^{-12} W.

The relationship between Sound Power and Sound Pressure is similar to the effect of an electric radiator, which is characterised by a power rating but has an effect on the surrounding environment that can be measured in terms of a different parameter, temperature.

4. Statistical Noise Levels

Sounds that vary in level over time, such as road traffic noise and most community noise, are commonly described in terms of the statistical exceedance levels LAN, where LAN is the A-weighted sound pressure level exceeded for N% of a given measurement period. For example, the LA1 is the noise level exceeded for 1% of the time, LA10 the noise exceeded for 10% of the time, and so on.

The following figure presents a hypothetical 15 minute noise survey, illustrating various common statistical indices of interest.



Of particular relevance, are:

LA1 The noise level exceeded for 1% of the 15 minute interval.

LA10 The noise level exceeded for 10% of the 15 minute interval. This is commonly referred to as the average maximum noise level.

LA90 The noise level exceeded for 90% of the sample period. This noise level is described as the average minimum background sound level (in the absence of the source under consideration), or simply the background level.

LAeq The A-weighted equivalent noise level (basically, the average noise level). It is defined as the steady sound level that contains the same amount of acoustical energy as the corresponding time-varying sound.

5. Frequency Analysis

Frequency analysis is the process used to examine the tones (or frequency components) which make up the overall noise or vibration signal.

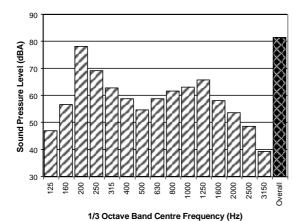
The units for frequency are Hertz (Hz), which represent the number of cycles per second.

Frequency analysis can be in:

- Octave bands (where the centre frequency and width of each band is double the previous band)
- 1/3 octave bands (three bands in each octave band)
- Narrow band (where the spectrum is divided into 400 or more bands of equal width)



The following figure shows a 1/3 octave band frequency analysis where the noise is dominated by the 200 Hz band. Note that the indicated level of each individual band is less than the overall level, which is the logarithmic sum of the bands.



6. Annoying Noise (Special Audible Characteristics)

A louder noise will generally be more annoying to nearby receivers than a quieter one. However, noise is often also found to be more annoying and result in larger impacts where the following characteristics are apparent:

- Tonality tonal noise contains one or more prominent tones (ie differences in distinct frequency components between adjoining octave or 1/3 octave bands), and is normally regarded as more annoying than 'broad band' noise.
- Impulsiveness an impulsive noise is characterised by one or more short sharp peaks in the time domain, such as occurs during hammering.
- Intermittency intermittent noise varies in level with the change in level being clearly audible. An example would include mechanical plant cycling on and off.
- Low Frequency Noise low frequency noise contains significant energy in the lower frequency bands, which are typically taken to be in the 10 to 160 Hz region.



APPENDIX B

Operator Attended Noise Survey Charts



Figure B1 - Day Period - 'Atkins' Operator Attended Noise Survey Results

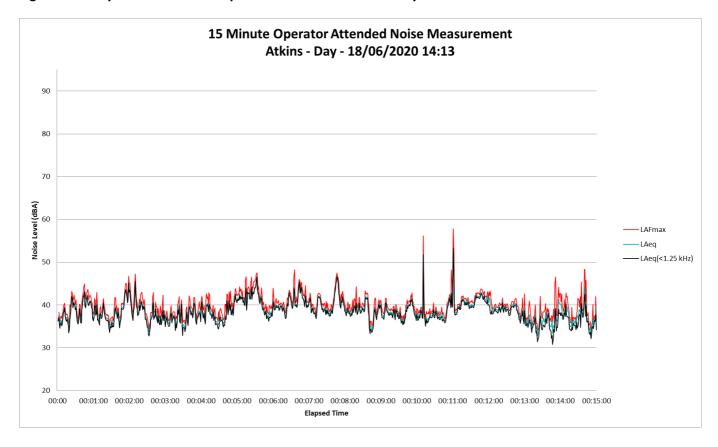


Figure B2 – Evening Period – 'Atkins' Operator Attended Noise Survey Results

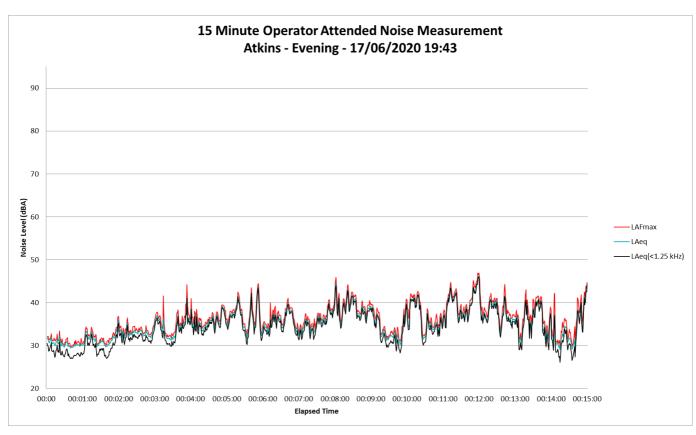


Figure B3 – Night Period – 'Atkins' Operator Attended Noise Survey Results

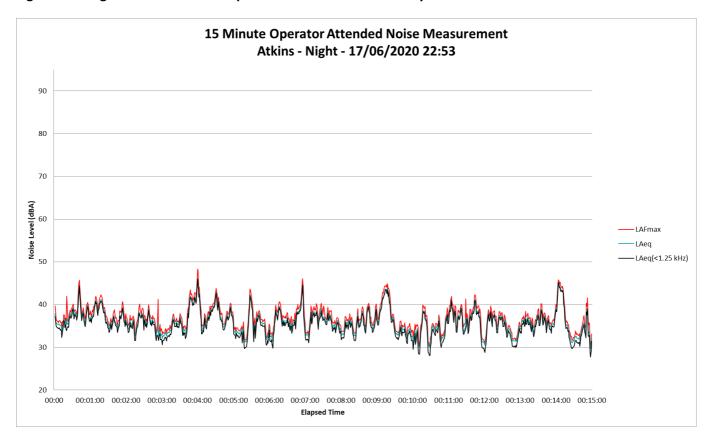


Figure B4 - Day Period - 'Clarke' Operator Attended Noise Survey Results

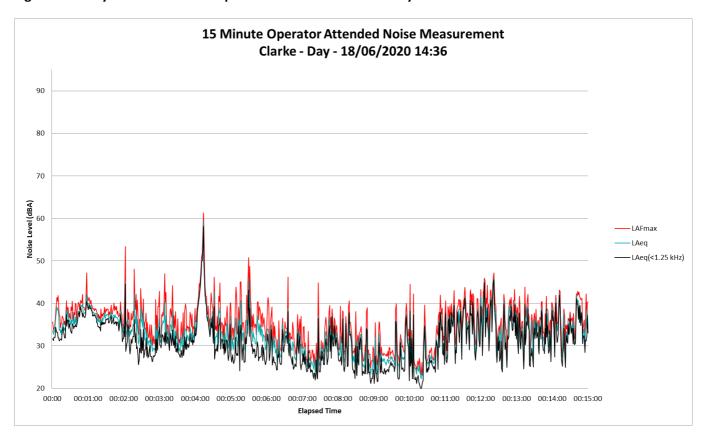


Figure B5 – Evening Period – 'Clarke' Operator Attended Noise Survey Results

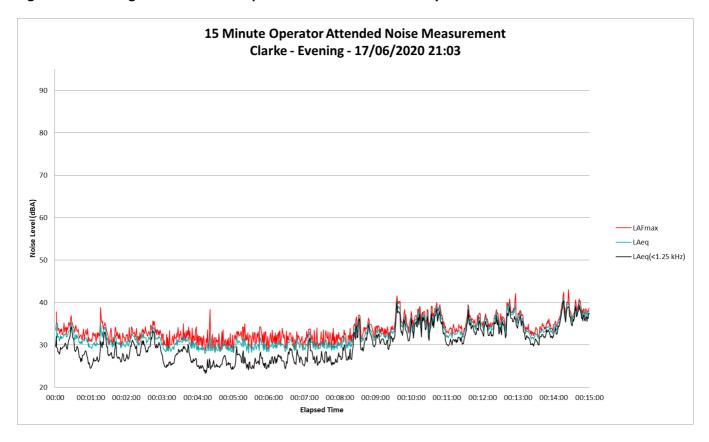


Figure B6 - Night Period - 'Clarke' Operator Attended Noise Survey Results

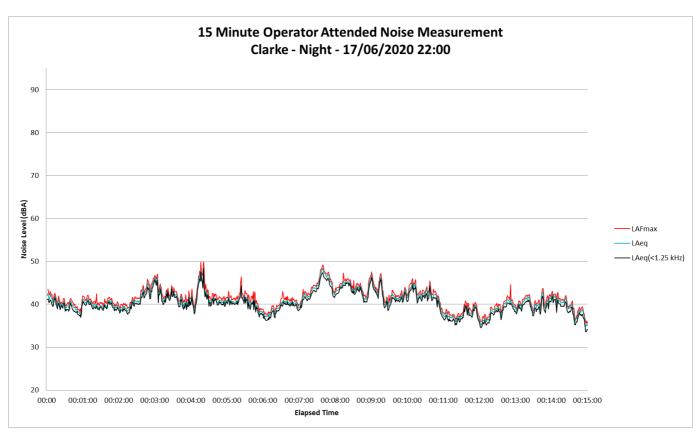


Figure B7 - Day Period - 'Hall' Operator Attended Noise Survey Results

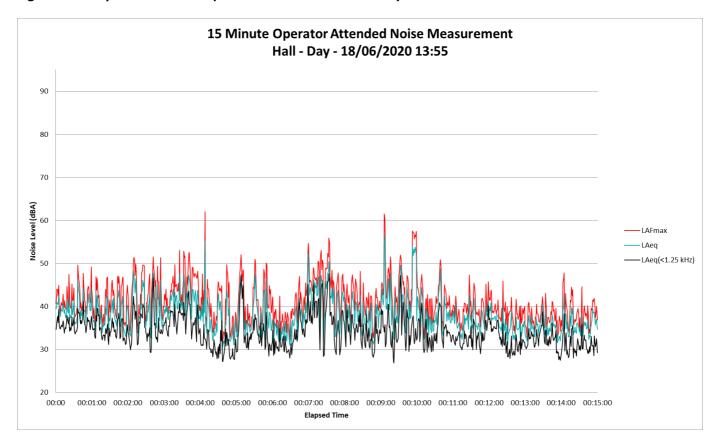


Figure B8 – Evening Period – 'Hall' Operator Attended Noise Survey Results

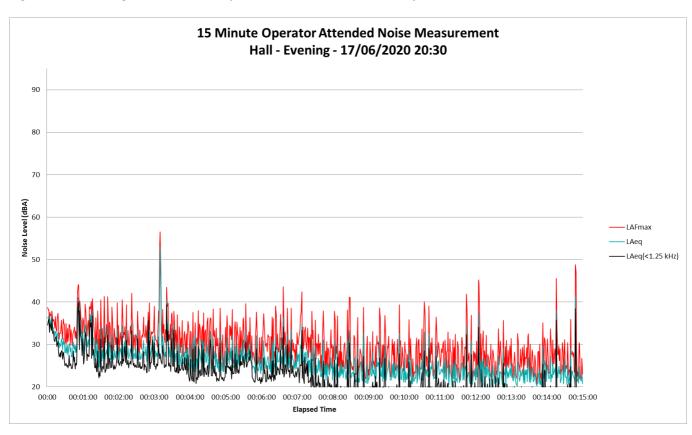


Figure B9 – Night Period – 'Hall' Operator Attended Noise Survey Results

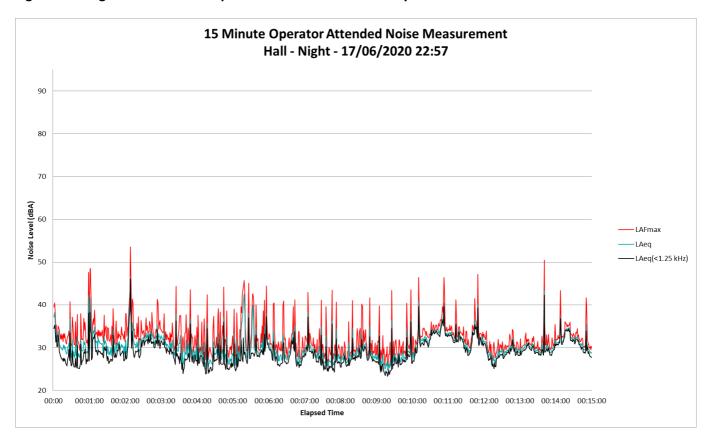


Figure B10 - Day Period - 'Lowrey' Operator Attended Noise Survey Results

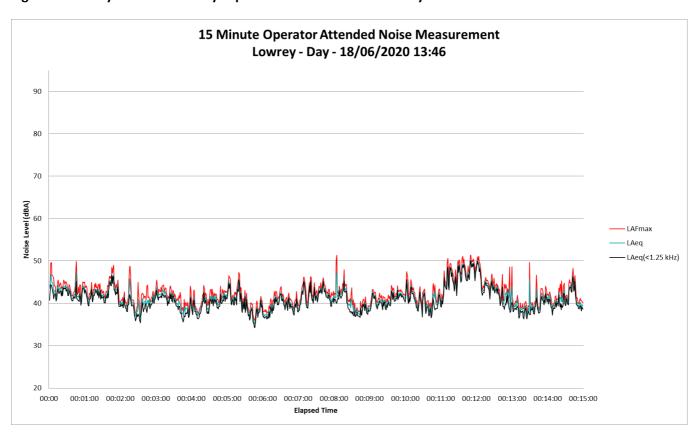




Figure B11 - Evening Period - 'Lowrey' Operator Attended Noise Survey Results

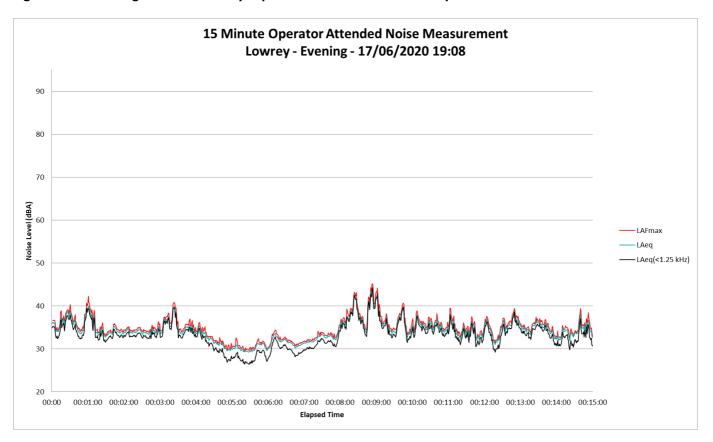


Figure B12 - Night Period - 'Lowrey' Operator Attended Noise Survey Results

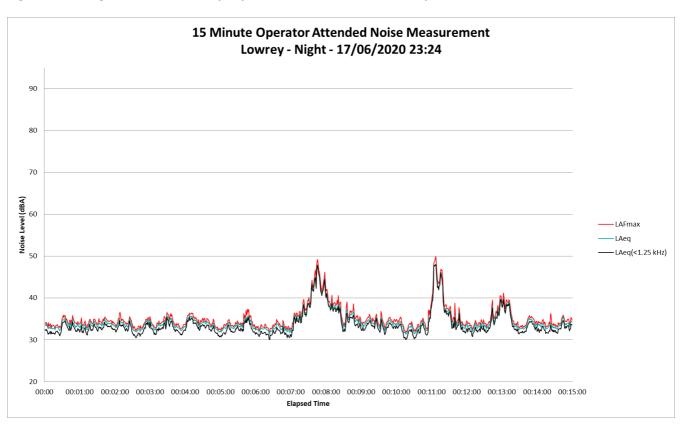


Figure B13 - Night Period - 'Lowrey' - Remeasure - Operator Attended Noise Survey Results

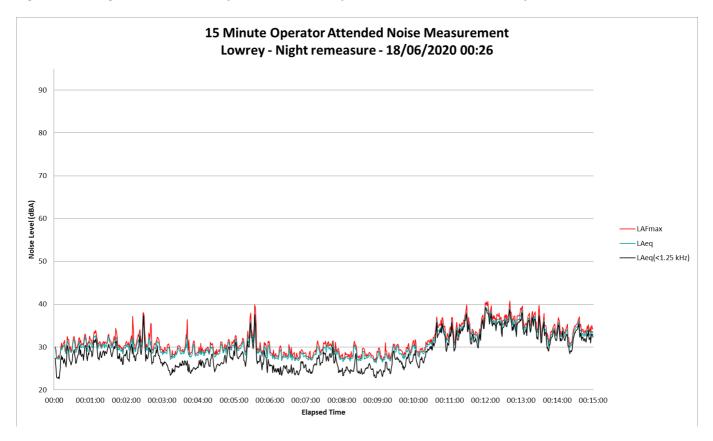


Figure B14 - Day Period - 'Pryce Jones' Operator Attended Noise Survey Results

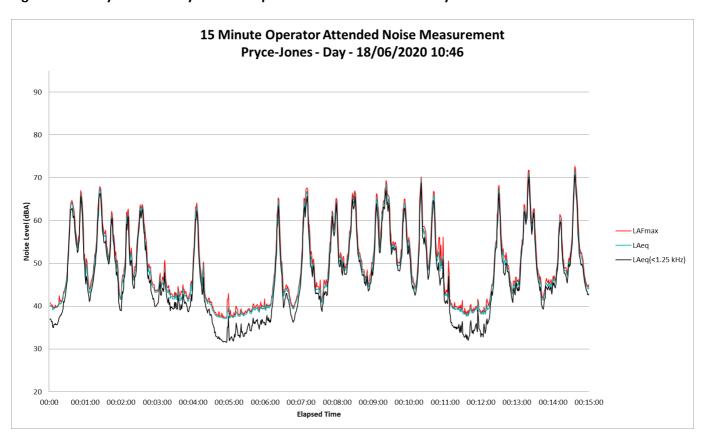


Figure B15 – Evening Period – 'Pryce Jones' Operator Attended Noise Survey Results

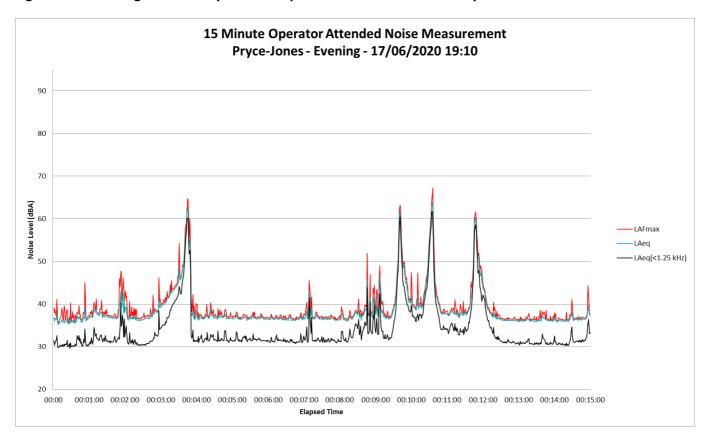


Figure B16 - Night Period - 'Pryce Jones' Operator Attended Noise Survey Results

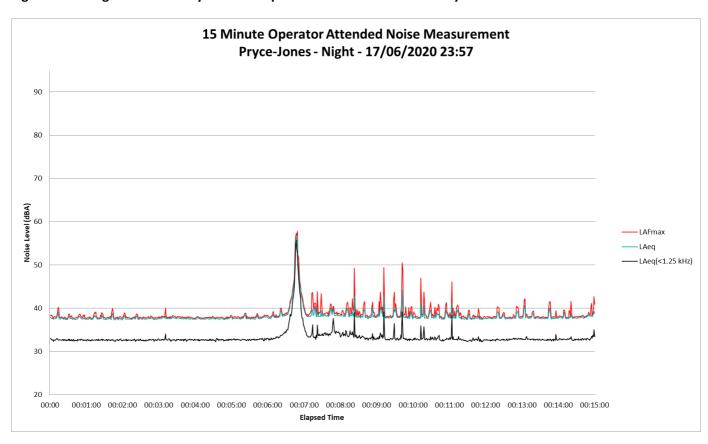


Figure B17 - Day Period - 'Van der Drift' Operator Attended Noise Survey Results

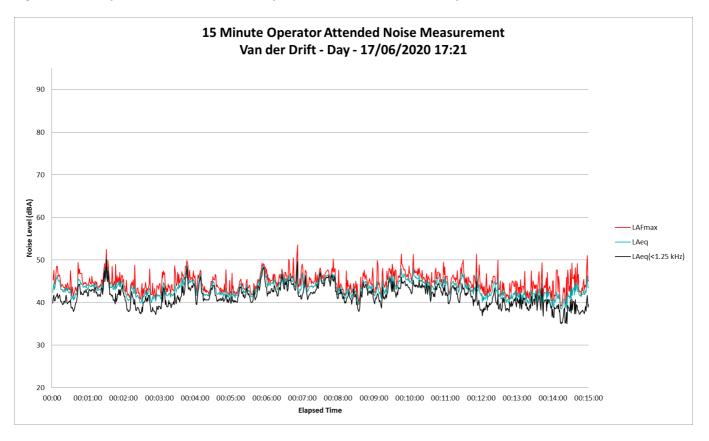


Figure B18 - Evening Period - 'Van der Drift' Operator Attended Noise Survey Results

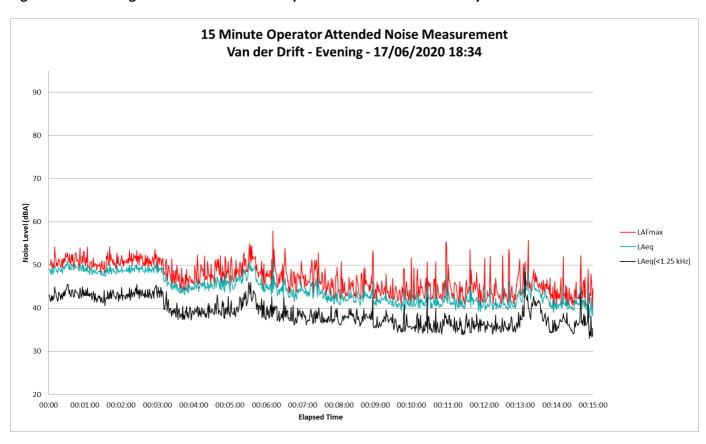


Figure B19 - Night Period - 'Van der Drift' Operator Attended Noise Survey Results

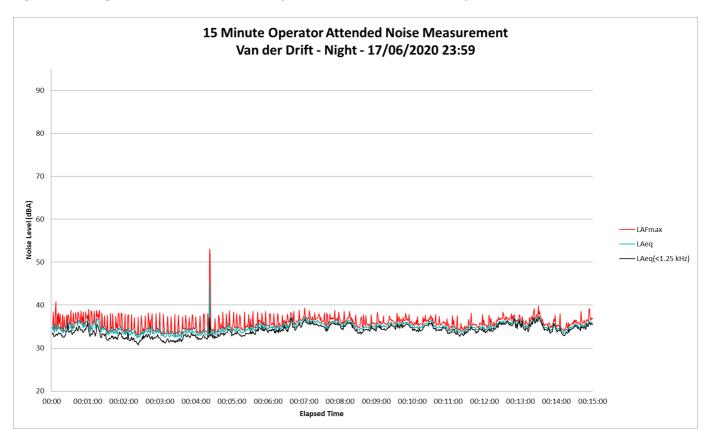


Figure B20 - Day Period - 'Greenwood' Operator Attended Noise Survey Results

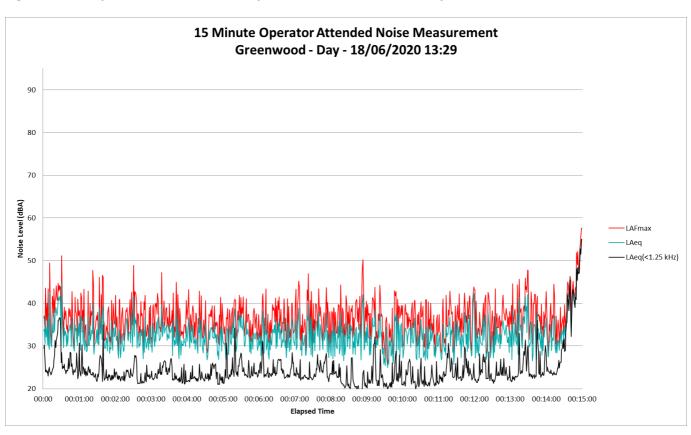


Figure B21 - Evening Period - 'Greenwood' Operator Attended Noise Survey Results

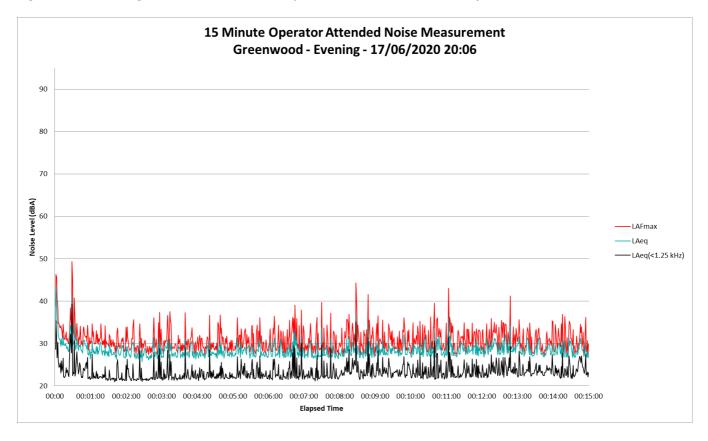
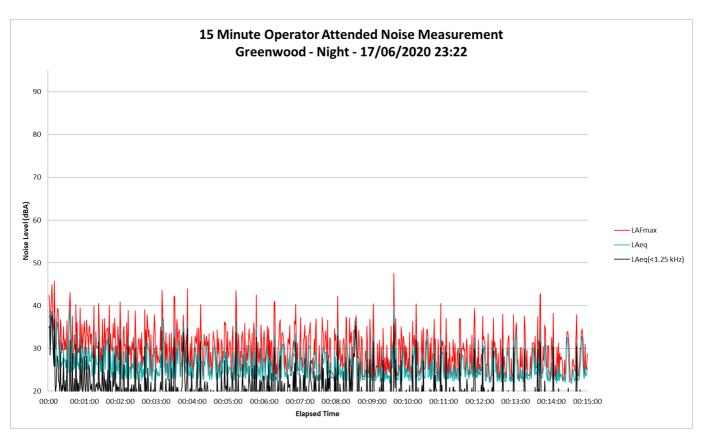


Figure B22 - Night Period - 'Greenwood' Operator Attended Noise Survey Results



ASIA PACIFIC OFFICES

BRISBANE

Level 2, 15 Astor Terrace Spring Hill QLD 4000

Australia

T: +61 7 3858 4800 F: +61 7 3858 4801

MACKAY

21 River Street Mackay QLD 4740

Australia

T: +61 7 3181 3300

SYDNEY

Tenancy 202 Submarine School Sub Base Platypus 120 High Street

North Sydney NSW 2060 Australia

T: +61 2 9427 8100

F: +61 2 9427 8200

AUCKLAND

68 Beach Road Auckland 1010 New Zealand T: 0800 757 695

CANBERRA

GPO 410 Canberra ACT 2600

Australia

T: +61 2 6287 0800 F: +61 2 9427 8200

MELBOURNE

Level 11, 176 Wellington Parade East Melbourne VIC 3002

Australia

T: +61 3 9249 9400 F: +61 3 9249 9499

TOWNSVILLE

12 Cannan Street South Townsville QLD 4810

Australia

T: +61 7 4722 8000 F: +61 7 4722 8001

NELSON

6/A Cambridge Street Richmond, Nelson 7020

New Zealand T: +64 274 898 628

DARWIN

Unit 5, 21 Parap Road Parap NT 0820 Australia

T: +61 8 8998 0100 F: +61 8 9370 0101

NEWCASTLE

10 Kings Road

New Lambton NSW 2305

Australia

T: +61 2 4037 3200 F: +61 2 4037 3201

WOLLONGONG

Level 1, The Central Building UoW Innovation Campus North Wollongong NSW 2500

Australia

T: +61 2 4249 1000

GOLD COAST

Level 2, 194 Varsity Parade Varsity Lakes QLD 4227

Australia

M: +61 438 763 516

PERTH

Ground Floor, 503 Murray Street

Perth WA 6000 Australia

T: +61 8 9422 5900 F: +61 8 9422 5901

